

PRODUCT INFO DESIGNER: PAOLO PIVA TYPOLOGY: CANAPÉS COLLECTION: B&B ITALIA YEAR: 2013

DESCRIPTION

SO TEN YEARS AFTER ITS DEBUT, THE ANDY SOFA BY PAOLO PIVA, WHICH BECAME A CLASSIC IN THE NEW MILLENNIUM, APPEARS IN NEW SIZES - WITHOUT AFFECTING ITS ABILITY TO TRANSFORM FROM A SOFA INTO A CHAISE-LONGUE. IT NOW OFFERS FOUR DEPTHS, DEPENDING ON THE TILT OF THE BACK AND THE EXTENSION OF THE SEATS. FROM AN AESTHETIC POINT OF VIEW IT HAS A SOFTER LOOK AND A MODIFIED BASE IN GLOSSY OR BLACK CHROME-PLATED TUBULAR STEEL. THE SOFA IS COMPLETED BY A NEW TERMINAL ELEMENT THAT ADDS FLEXIBILITY TO THE CONFIGURATION. IT IS IMPORTANT TO EMPHASISE THAT ITS VERSATILE SHAPE (EXTENSION + FLAT SEAT) ALLOWS ANDY '13 TO TRANSFORM INTO AN EXTREMELY COMFORTABLE BED WITH A DEPTH OF 93 CM, MADE POSSIBLE SIMPLY BY RAISING THE BACK. SHIFTING THE SEAT, TOO, EXTENDS THE DEPTH TO 114 CM. ADDITIONAL COMFORT IS PROVIDED BY NEW CUSHIONS WITH A BACK ROLLER THAT ACTS AS HEADREST OR LOINREST.



TECHNICAL INFORMATION

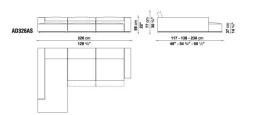
- INTERNAL FRAME: TUBULAR STEEL AND STEEL PROFILES
- INTERNAL FRAME UPHOLSTERY:
 BAYFIT® (BAYER®) FLEXIBLE COLD SHAPED POLYURETHANE FOAM, POLYESTER FIBRE COVER
- ADDITIONAL CUSHION: STERILIZED DOWN, POLYESTER FIBRE, COTTON COVER
 FRAME:
 - PAINTED DRAWN STEEL AND STEEL PROFILES
- FEET AND FERRULES: THERMOPLASTIC MATERIAL
- COVER: FABRIC, LEATHER



TECHNICAL DRAWINGS

AD248		AD292
	AD248	AD252
D346		AD412
	AD346	AD412
D326AD		AD326AS

AD326AD 328 cm 55 km - 58 km -



AD370AD

AD370AS



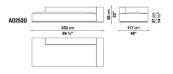


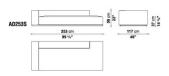
WWW.BEBITALIA.COM - DOWNLOAD 05/07/2013

TECHNICAL DRAWINGS

AD253D

AD253S





AD120P

AD98P

